CS 417 – DISTRIBUTED SYSTEMS

Week 8: Distributed Transactions Part 4: Deadlock

Paul Krzyzanowski

© 2023 Paul Krzyzanowski. No part of this content may be reproduced or reposted in whole or in part in any manner without the permission of the copyright owner.

ecture

Notes

Deadlock

Four conditions for deadlock

1. Mutual exclusion

Transactions get exclusive locks on resources

2. Hold and wait

A lock isn't released but we wait for another

3. Non-preemption

A transaction cannot access a resource another locked

4. Circular wait

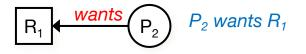
There's a circular dependency of transactions waiting on locked resources

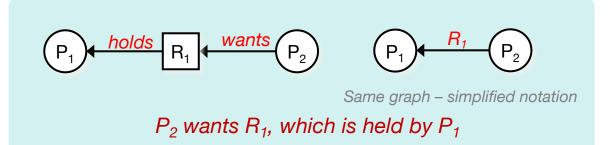
Graphing resource allocation: Wait-For Graph

Resource R_1 is allocated to process P_1

$$P_1$$
 holds R_1 P_1 holds R_1

Resource R_1 is requested by process P_2



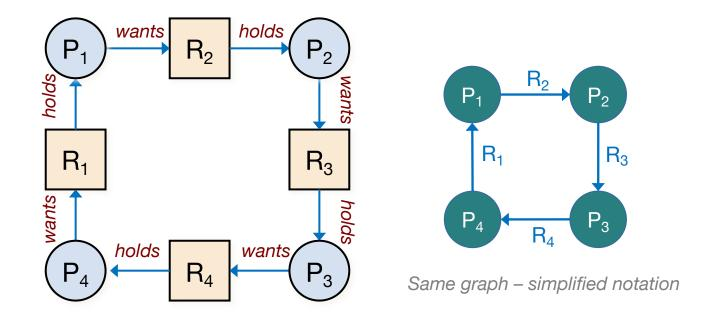


This is called a Wait-For Graph (WFG)

Deadlock is present when the graph has cycles

CS 417 © 2023 Paul Krzyzanowski

Wait-For Graph: Deadlock Example



A circular dependency among four processes and four resources leads to deadlock

Dealing with deadlock

Same conditions for distributed systems as centralized

Harder to detect, avoid, prevent

Strategies

1. Ignore

Do nothing. So easy & so tempting.

2. Detect

Allow the deadlock to occur, detect it, and then deal with it by aborting and restarting a transaction that causes deadlock.

3. Prevent

Make deadlock impossible by granting requests such that one of the conditions necessary for deadlock does not hold.

4. Avoid

Choose resource allocation so deadlock does not occur.

But the algorithm needs to know what resources will be used and when \rightarrow not feasible in most cases

Deadlock detection

Kill off a task when deadlock is detected

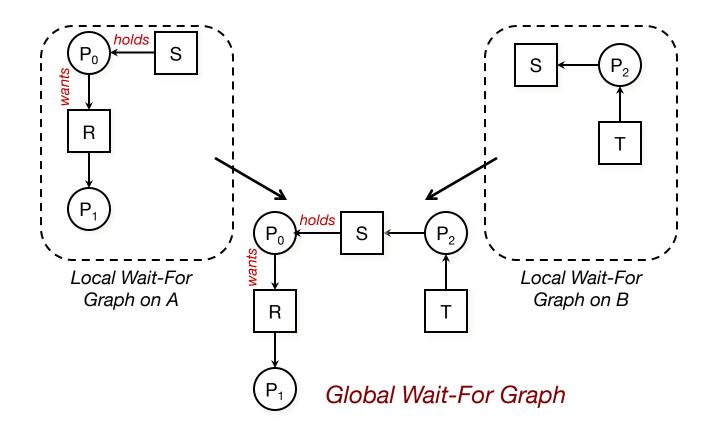
- That will break the circular dependency
- It might not feel good to kill a process...
 - But transactions are designed to be abortable
- So, just **abort** the transaction
 - Data is restored to its state before the transaction began
 - The transaction can restart at a later time
 - Resource allocation in the system may be different in the future, so the transaction may succeed the next time it's run

Centralized deadlock detection

Imitate the non-distributed algorithm through a coordinator

- Each system maintains a Wait-For Graph for its processes and resources
- A central coordinator maintains the combined graph for the entire system: the Global Wait-For Graph
 - A message is sent to the coordinator each time an edge (resource hold/request) is added or deleted
 - List of adds/deletes can be sent periodically

Centralized deadlock detection



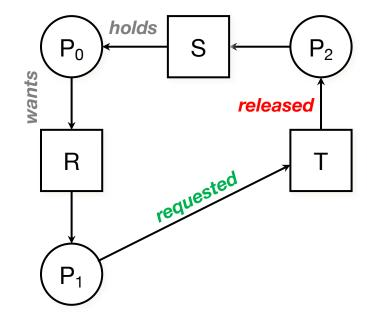
Two events occur:

- 1. Process P_2 releases resource T on system B
- 2. Process P_1 asks system *B* for resource *T*

Two messages are sent to the coordinator: Message 1 (from B): P_2 releases T Message 2 (from A): P_1 waits for T

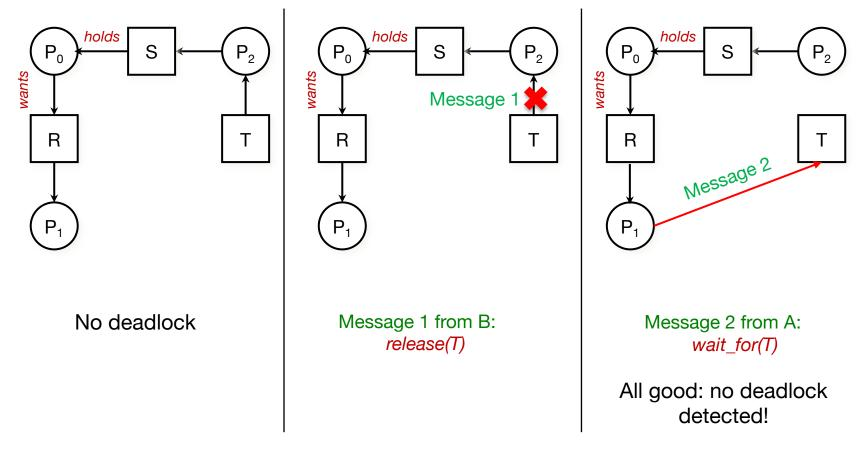
If message 2 arrives first, the coordinator constructs a graph that has a cycle and hence detects a deadlock

This is phantom deadlock

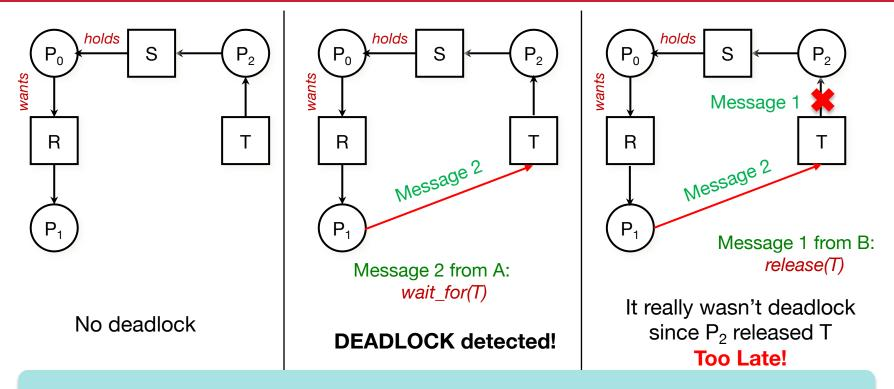


A phantom deadlock is known as a false deadlock

Example: No Phantom Deadlock



Phantom Deadlock Example



We detected deadlock because the coordinator received the messages out of order

Impose globally consistent (total) ordering on all processes

or

Have coordinator reliably ask each process whether it has any release messages

Distributed deadlock detection

- Processes can request multiple resources at once
 - Consequence: process may wait on multiple resources
- Some processes wait for local resources
- Some processes wait for resources on other machines
- Algorithm invoked when a process has to wait for a resource

Distributed deadlock detection algorithm

Chandy-Misra-Haas algorithm

Edge Chasing

When requesting a resource, generate a probe message

- Send to all process(es) currently holding the needed resource
- Message contains three process IDs: { blocked_ID, my_ID, holder_ID }

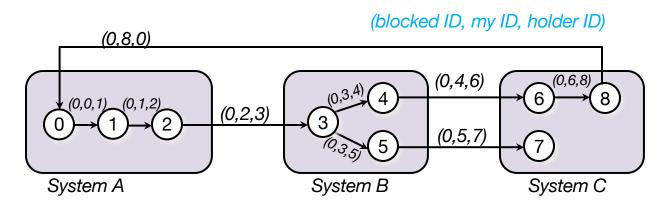
Process that originated the message (*blocked_ID*)
Process sending (or forwarding) the message (*my_ID*)
Process to whom the message is being sent (*holder_ID*)

If a process receives a probe message:

- Check to see if it is waiting for any resources held by other processes
- For each process holding a resource it is waiting for:
 - Update & forward a probe message: {blocked_ID, my_ID, holder_ID}
 - Replace my_ID field by its own process ID
 - Replace *holder_ID* field by the ID of the process it is waiting for
 - Send messages to each process on which it is blocked

If a message goes all the way around and comes back to the original sender, a cycle exists \Rightarrow we have deadlock

Chandy-Misra-Haas algorithm – edge chasing



- Process 0 needs a resource process 1 is holding
- That means process 0 will block on process 1
 - Send initial message from P0 to P1: (0,0,1)
 - P1 sends (0, 1, 2) to P2 ; P2 sends (0, 2, 3) to P3
- Message (0,8,0) returns back to sender
 - \Rightarrow Cycle exists: we will have deadlock if P₀ blocks on the resource

Distributed deadlock prevention

Design the system so that deadlocks are structurally impossible

Disallow at least one of the four conditions for deadlock:

Mutual exclusion

- Allow a resource to be held (used) by more than one process at a time
- Not practical if an object gets modified.
- This can violate the ACID properties of a transaction

Non-preemption

- Essentially gives up mutual exclusion
- · This can also violate the ACID properties
- We can use optimistic concurrency control algorithms and check for conflicts at commit time and roll back if needed

Hold and wait

- Implies that a process gets all its resources at once
- Not practical to disallow this we don't know what resources a process will use

Circular wait

Ensure that a cycle of waiting on resources does
not occur

Distributed deadlock prevention

Deny circular wait

- Assign a unique timestamp to each transaction
- Ensure that the Global Wait-For Graph can only proceed from young to old or from old to young

Deadlock prevention: timestamp ordering

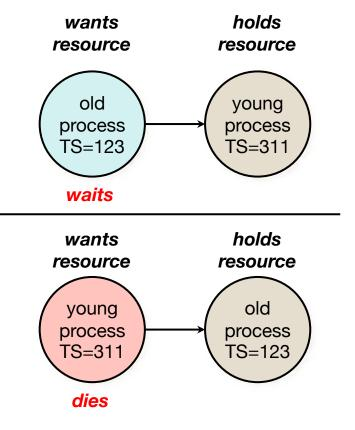
When a transaction is about to block waiting for a resource used by another, check to see which has a larger timestamp (which is older)

- Allow the wait only if the waiting transaction has a lower (older) timestamp than the transaction waited on
- Timestamps in a resource allocation graph must always increase, so cycles are impossible
- <u>Alternatively</u>: allow transactions to wait only if the waiting transaction has a higher (younger) timestamp than the transaction it's waiting on

Wait-die algorithm

- Old process wants resource held by a younger process
 - Old process waits
- Young process wants resource held by older process
 - Young process kills itself

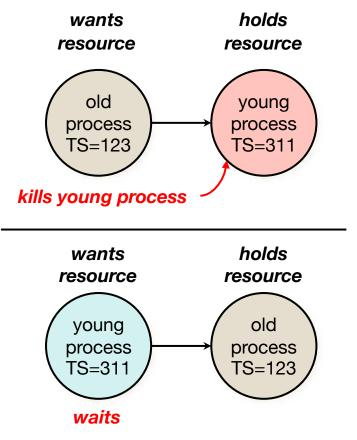
Only permit older processes to wait on resources held by younger processes



Wound-wait algorithm

- Kill the resource owner if needed
- Old process wants resource held by a younger process
 - Old process kills the younger process
- Young process wants resource held by older process
 - Young process waits

Only permit younger processes to wait on resources held by older processes



The End